

| Appendix 1: Reference of appearance of residential buildings and style of shops in data collection 1. | | | | |
|---|--------------------|--------------------|------------------|---------------|
| | 0 | 1 | 2-3 | 4-5 |
| | Tong Lau style (≦7 | Tong Lau style (>7 | Simple and plain | Modern/ novel |
| | storeys), | storeys), | | |
| | e.g.騎樓式/階梯式 | e.g.街角樓 | | |
| Building design | | | | |

4-5

External walls

0-1 Dilapidated/ paint peeling/ with obvious stains






2-3 Still clean/ shows traces of recent renovation







Windows

0-1


With old-style iron windows/ large-scale alteration

2-3
All are smaller aluminum windows/ with only


4-5
All are floor-to-ceiling glass panels/ consistent between households













Space for installing air-conditioners

0-1
no space for A/C installation /
Inconsistent between households

2-3
All A/C are supported by standard protruding concrete platforms

4-5
Space for installing A/C is concealed /
Embedded in the external wall











0-1
With large scale illegal structures (e.g. on roof top/podium)/ large signboards/ supporting structures

2-3
With only small scale illegal structures
e.g. awning/ laundry racks

4-5 Nil















Main entrance

0-1 dim/ narrow staircase

2-3 With basic lighting/ simple design

4-5 Bright and spacious lobby/ modern design















